CMP: ₹15.95

Jan 24, 2017

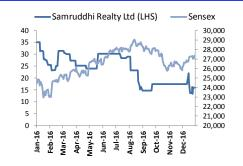
Stock DetailsBSE code535466BSE IDSRLFace value (₹)10.0No of shares (m)10.1Market cap (₹ m)161.030 days avg. daily vol (No)10,480Free float (₹m)48.3

Stock performance (%)

	1M	3M	12M
Absolute	-8.86%	-8.86%	-54.43%
Rel. to Sensex	-13.98%	-6.01%	-66.46%

Shareholding Pattern* (%)				
Promoters	Public	Others		
69.69%	30.31%			
*As of September	2015			

Relative Chart



Source: Bloomberg

Annual result review – March 2016

Samruddhi Realty Ltd reported a 4.0% YoY decline in total income to ₹494.1 million in FY16 from ₹514.4 million in FY15.

EBITDA margins however improved substantially in FY16, reaching 27.4% from 18.8% in FY15.

The company reported a net profit of ₹17.9 million or ₹1.78 per share for FY16 compared to a net profit of ₹20.3 million or ₹2.19 per share in the prior fiscal year.

Table1: Key Financials*

(Y/e March)	FY'14	FY'15	FY'16
Total Income	516.74	514.48	494.13
YoY Growth (%)	89.4%	-0.4%	-4.0%
EBITDA	108.22	96.51	135.55
EBITDA Margin	20.9%	18.8%	27.4%
Dep. & Amor	7.14	12.40	7.59
EBIT	101.08	84.11	127.96
Interest	48.72	51.29	99.49
PBT	52.36	32.82	28.47
ТАХ	20.16	12.48	10.50
Net Profit	32.19	20.35	17.97
Net Profit Margin	6.2%	4.0%	3.6%
EPS (₹)	4.17	2.19	1.78

Source: Company, Karvy Investment Advisory

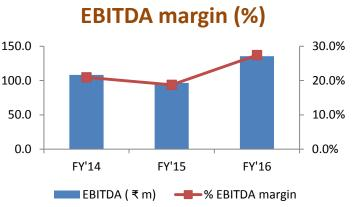
*All figures are in ₹ millions except per share data



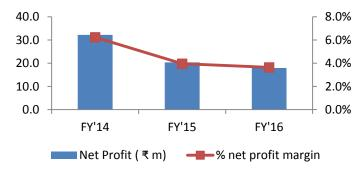


Financial Snapshot

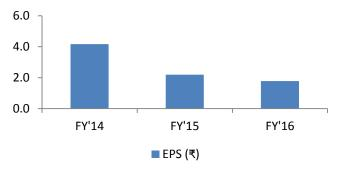




Net Profit Margin (%)



Earnings Per Share



Source: Karvy Investment Advisory

DISCLAIMER

Karvy Investment Advisory Services Ltd (KIASL), an entity of the Karvy Group, has taken utmost care to ensure accuracy and objectivity while writing this report based on publicly available information or from sources considered reliable. However, neither the accuracy nor completeness of information contained in this report is guaranteed. Opinions expressed herein are our current opinions as on the date of this report. Nothing in this report can be construed as either investment or any other advice or any solicitation, whatsoever. The subscriber/user assumes the entire risk of any use made of this report or data herein. KIASL specifically states that it or any of its entities or employees do not have any financial liabilities whatsoever to the subscribers / users of this report. This report is for personal information of the authorized recipient in India only. This report or any part of it should not be reproduced or redistributed or communicated directly or indirectly in any form to any other person or published or copied for any purpose.

DISCLOSURE

Please refer to our detailed disclaimer mentioned on the last page of the initial report on this company.

PUBLISHED BY

KIASL is a part of the Karvy Group, a premier integrated financial services provider. We offer a wide array of investment advisory services including Comprehensive Financial Planning, Wealth Review and Investment Strategy services, Equity Review and Investment Strategy, Mutual Fund Review and Investment Strategy, Wealth Advice Package, and Wealth Planning for Retired Individuals.

Head Office: 46, Avenue 4, Street No.1, Banjara Hills, Hyderabad, 500034, Telangana, India. Tel: +91-40-23312454 |www.karvy.com|

